Online Registration:

Returning students who are having access to MOVE can use "online registration".

This registration process can be used only by the students who are continuing their study in the programme they studied in previous semester.

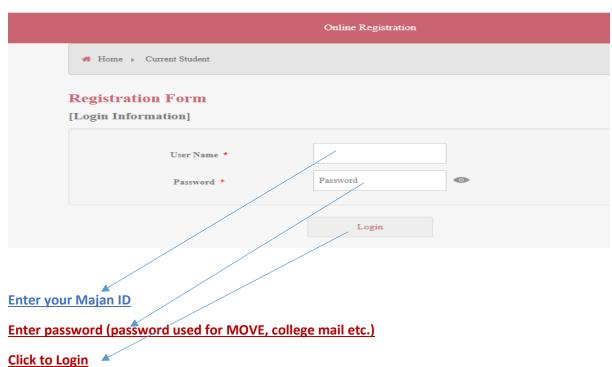
Other students who want to change programme or students who have completed foundation and joining UG programme should meet the Programme managers of the concerned faculty personally. They cannot use online registration process.

The link for online registration is available on MOVE under "Majan Online" - Online registration -



On clicking the above link following page will open:





After you login there are five (5) steps:

1. Update your personal details – mobile number, personal email ID and passport number.

Click NEXT

2. System will show your registered Award, Programme, Level, Mode of Study and the Modules you have PASSED till date of registration (these information are for your confirmation)

Click NEXT

3. Will show the modules in which you have Referral, retake and deferral.

Click NEXT

- 4. Register the modules that you intend to study.
 - Please note that a full time student can register for 4 modules and part time student can register for 3 modules.
 - Module in which you have referral and/or retake will automatically registered by the system.
 - Select the modules you want to register and select the class group of your choice.
 - Please see that the class groups selected are not on the same date+time. If there is clash it will be shown when you pre submit. Then you need to change the class group so that clash can be avoided.

Click Pre Submit


5. You need to accept the "Agreement of Student Undertaking".

Click Submit

On completion of the registration process, you will receive a confirmation mail within 24 hours along with the following attachments, confirming acceptance of your application.

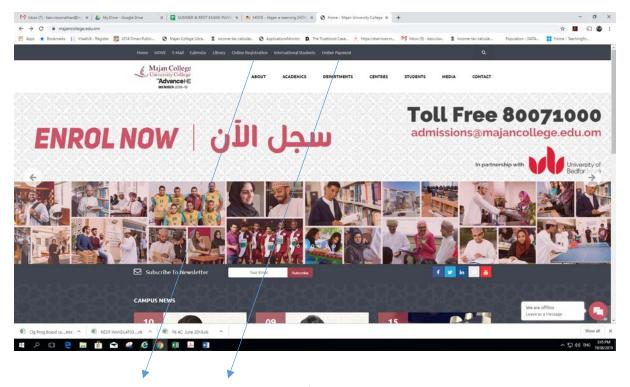
- 1. Registration receipt,
- 2. Time-table and
- 3. Accepted copy of Undertaking.

On receipt of the above, you may make online payment using the link provided on MOVE under "Majan Online" or proceed to the Finance department for payment of fees and collect your ID Card from the Registry department. This will complete the registration process.



If for any reason you are unable to complete the registration process or do not receive the confirmation mail, it indicates that your application is not processed and you are required to visit the college and register in-person.

Please note registration link and online payment link is also available on Majan College web site - www.majancollege.edu.om



Click online registration and online payment and follow the steps given above.